PR-WP01 WALL PACK LED LIGHT







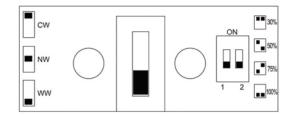
SPECIFICATIONS

Model No.	WP01-15	WP01-25	WP01-35	WP01-45	WP01-55		
Power Consumption(±10%)	15W	25W	35W	45W	55W		
Power Supply	Weled Power						
Input Voltage	120-277 VAC , 50 / 60 Hz						
Power Factor	>0.92						
Surge Protection	2kV line-line, 4kV line-earth						
Driver Type	Constant Current (CC)						
Control	Photocell Control, Dimmable and Non-Dimmable						
LED Type	LED 2835						
Luminous Flux (±10%)	2100lm	3500lm	4900lm	6300lm	7700lm		
Efficacy(4000K Ra70)	140lm/W						
Correlated Color Temperature	4000K (3000K, 5000K optional)						
Color Rendering Index	Ra80 (Ra70 optional)						
Beam Angle	U00C04						
UGR level	NA						
Product Dimension	293×289×97mm (11.53"×11.38"×3.81")						
Luminaire Net Weight	2.3±0.3kg (5.06±0.44Lbs)						
Mounting Option	Wall Mounted						
Material	Aluminum Alloy Body, Polycarbonate Optical Lens						
Finish	Powder Coating						
Fixture Color	Black						
EPA	NA						
IK Rating	IK10						
IP Rating	IP66						
Operating Temperature	-30°C to + 50°C(-22°F to 122°F)						
Life Time of LED @Ta=25°C	50000 Hours						
Warranty	5 Years						
Application	Building exteriors, Courtyard						
Accessories	Optional photocell						

DESCRIPTION

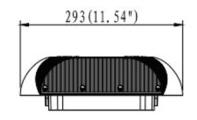
WP01 with its slim and elegant design ensures a discreet integration without compromising on performance. Suited to various applications such as building exteriors, outdoor corridors, garages, pathways and other outdoor environments, wall pack not only provides energy efficient lighting, it delivers a bright white light to ensure perfect visibility and comfort at all times.

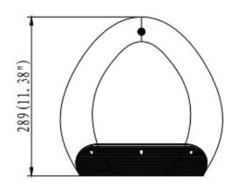
The power could be set to 30%, 50%, 75% and 100%. The CCT could be set to Cool White, Natural White and Warm White. Please select a suitable Power and CCT by the swich.

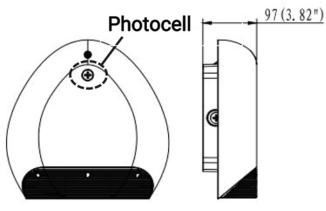




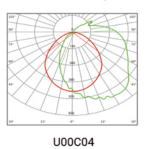
DIMENSIONS, PHOTOMETRIC DATA, MOUNTING KIT

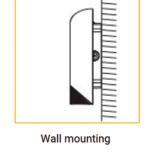






15-55W beam angle





ACCESSORIES



Photocell Control ANSI C136.41-2013 Dimming Receptacles WP-KIT-0D

ORDERING INFORMATION

EXAMPLE: PR-WP01-35-4000-80-V-P

SERIES	POWER(W)	CCT(K°)	CRI	DIMMING	OPTIONS
PR-WP01	15	3000	70	V: 0-10V	P: Photocell
	25	4000	80	0: None	0: None
	35	5000			
	45				
	55				

