

### SPECIFICATION SHEET



## Slimore







## **Description:**

Introducing our LED Wall Pack: Designed with a slim profile to minimize space while delivering an impressive 125 lumens per watt. Enhance the modern aesthetic of your commercial or residential building facade with this sleek lighting solution. Easy installation on standard electrical junction boxes makes this product a convenient choice for any application. Illuminate your space efficiently and stylishly with our LED Wall Pack.

#### Model: WLLP05XX11XXXKAG

Optical:			
CCT: Lumen Efficacy: LED Type: CRI:	5000K (4000K optional) 125LM/W LED 3030 Ra70		
		Electrical:	
		Rated Power:	12W / 25W / 30W / 40W / 70W
		Input voltage:	100-277 VAC 50 / 60 Hz
Beam angle:	U04201 / R08401		
Power factor:	≥0.9 at Max Load		
Life:			
Lumen maintenance:	48,000hrs		
Warranty:	2 YEARS		
General:			
Dimmable Solution:	N/A		
IP:	IP66		
IK:	IK08		
Operating temperature:	-30°C to + 45°C		
Material:	Cast Aluminum		
Finish color Availability:	Powder Coating		
Fixture Color:	Sliver gray		
Certification:	cETLus		
Application:	Security / Pathway and Perinneter lighting / Building facder		



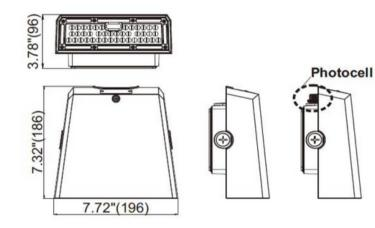


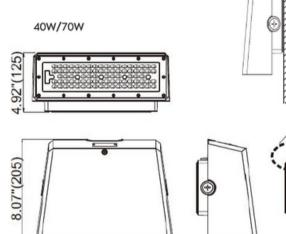
# Slimore



## DIMENSIONS

12W/25W/30W





11.10"(282)



Photocell

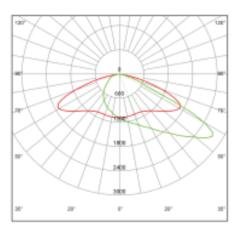
# **PHOTOMETRY**



120 1200 1800 24000" 201 20



40W/70W





Due to continuous improvements, the information herein may be changed without notice 831 3rd St W, North Vancouver, BC V7P 3K7 Canada | P.: +1(604) 770-3315 | E.: info@maxtarlighting.com